asset 360 Z M



RBI MPC February 2025 cuts repo rate by 25 bps to 6.25%

# Weak growth and a benign inflation outlook allow for a rate cut

Stance remains unchanged on financial market volatility, uncertain trade policy, adverse weather events, and other risks

The RBI Monetary Policy Committee (MPC) unanimously decides to reduce the policy reported by 25 basis points from 6.5% to 6.25%

The MPC maintains the neutral stance with an unambiguous focus on a durable alignment of inflation with the target, while supporting growth

The Governor highlights flexibility within the Inflation Targeting Framework to respond to evolving growth-inflation dynamics

The Governor urges banks to actively trade in the uncollateralized call money market to improve signal extraction from the weighted average call money rate

The Governor reiterates the RBI's exchange rate policy, emphasising that interventions are aimed at smoothing excessive and disruptive volatility rather than targeting a specific exchange rate level or band

8 %			changed to		Repo Rate				CRR cut by 50 bps			
/ _ 6 - 5 - 4 -	'a	sing	ng Stance changed to 'focused on withdrawal of accommodation'					Stance changed to 'neutral' with unambiguous focus on inflation				
3 - 2 - 1 -	Removed 'a current finar the next fin the accom											
0 Feb-21	Jun-21	Oct-21	Feb-22	Jun-22	Oct-22	Feb-23	Jun-23	Oct-23	Feb-24	Jun-24	Oct-24	Feb-25

Source: RBI, 360 ONE Asset Research

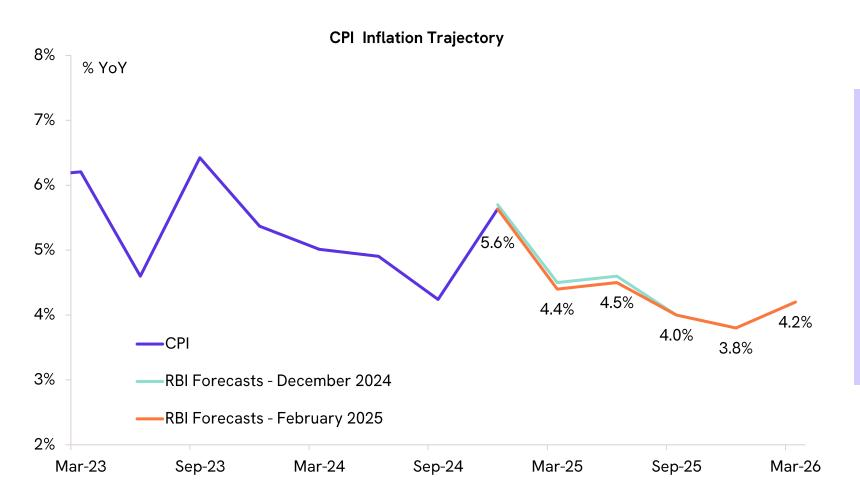
asset

360

m

## **RBI** projects CPI inflation for FY26 at 4.2% YoY

Inflation is expected to moderate, supported by a favourable food outlook and continued transmission of past policy actions 📅



#### **RBI** inflation outlook:

Food inflation pressures, absent any supply side shock, should see a significant softening due to good kharif production, winter-easing in vegetable prices and favourable rabi crop prospects

Core inflation is expected to rise but remain moderate

Continued uncertainty in global financial markets coupled with volatility in energy prices and adverse weather events presents upside risks to the inflation trajectory

Source: MOSPI, RBI, 360 ONE Asset Research

asset

360

## **RBI** projects FY26 GDP growth at 6.7% YoY



### **Real GDP Trajectory** 10% % YoY 8% 7.0% 6.7% 6.5% 6.5% 6% -GDP 4% -RBI Forecasts - December 2024 -RBI Forecasts - February 2025 2% Mar-23 Mar-25 Mar-26 Sep-23 Mar-24 Sep-24 Sep-25

### **RBI** growth outlook:

Healthy rabi prospects and an expected recovery in industrial activity should support economic growth

Household consumption is expected to remain robust aided by the tax relief in the Union Budget 2025-26

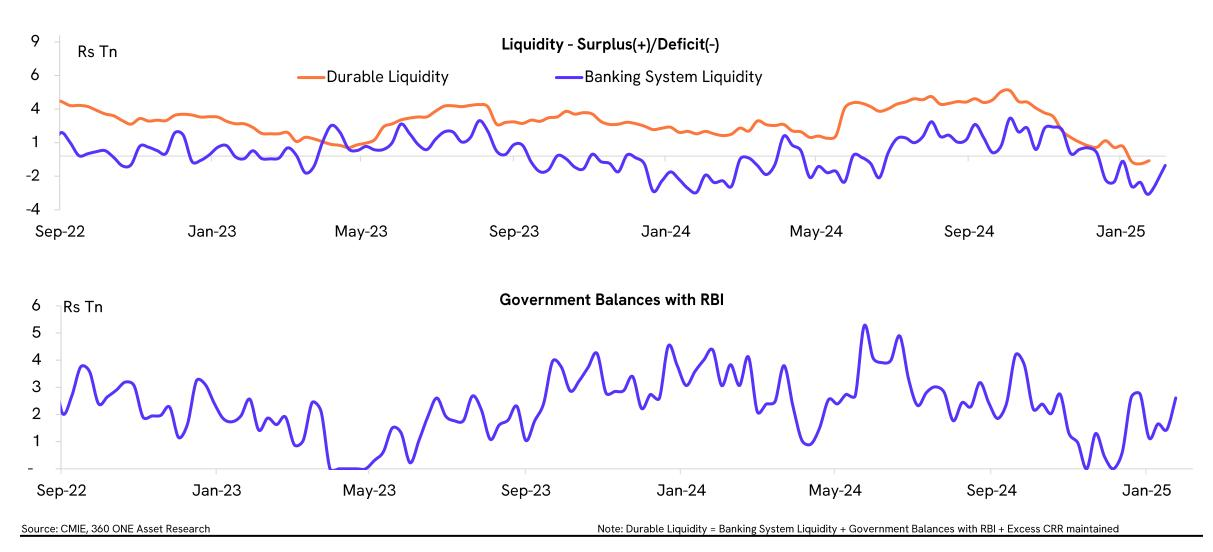
Fixed investment is expected to recover, supported by higher capacity utilisation levels, healthy balance sheets of financial institutions and corporates, and government's continued emphasis on capital expenditure

Headwinds from geo-political tensions, protectionist trade policies, volatility in international commodity prices and financial market uncertainties, continue to pose downside risks to the outlook

Source: MOSPI, RBI, 360 ONE Asset Research

# Outlook: We expect the RBI to aim for neutral liquidity conditions

A package of measures was announced in January 2025 to inject durable liquidity through OMOs, FX swaps etc.



asset

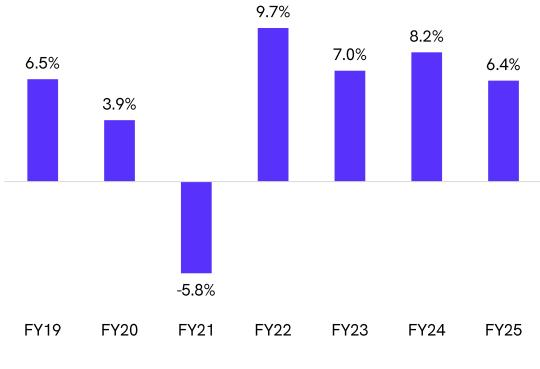
360

## Outlook: We expect the RBI to cut rates by another 50–75 bps

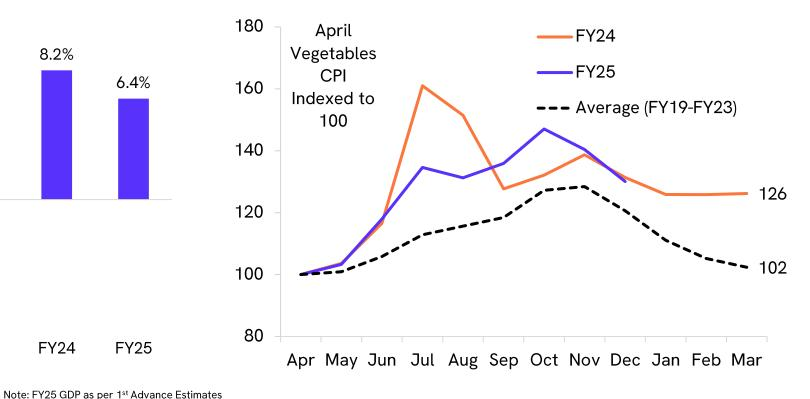
The inflation outlook appears favourable, supported by seasonal corrections in vegetable prices and promising rabi prospects

Economic growth has been weak, with repeated downward revisions to estimates, necessitating policy support

The budget has delivered essential fiscal support while maintaining fiscal discipline, and the RBI has complemented this by initiating monetary easing



Real GDP Growth (%YoY)



### Vegetables CPI Price Index - Seasonal Trend

#### Source: CMIE, MOSPI, 360 ONE Asset Research

asset 360

m

## Disclaimer

This document constitutes confidential and proprietary material and may not be reproduced or further distributed in part or full to any other person without the written permission of 360 ONE AMC. This document is the property of 360 ONE AMC and must be returned to 360 ONE AMC or its affiliates upon request. This document is provided for assistance only and is not intended to be used for taking investment decisions or otherwise. This document is not investment, legal, tax, or accounting advice. The recipients should also inform themselves, and should take appropriate advice, on the legal requirements and shall not rely on this document for any subscription, purchase, holding, exchange, redemption or disposal of any investments. The opinions expressed herein are the personal opinions of the author. Past Performance is not an indicator/guarantee of future returns. Investment in securities are subject to market risk. Whilst every care has been taken in preparing this document, 360 ONE AMC and its affiliates and agents to the fullest extent permitted by applicable law disclaim any liability or responsibility for any error or omission or inaccuracy or mistake of any nature or any consequences of the use of the material/ information displayed on this document. Notwithstanding the aforesaid, nothing set out above shall exclude liability for any undertaking, representation, warranty or other assurance made fraudulently. The information given in this document is not exhaustive and is subject to change without notice.

